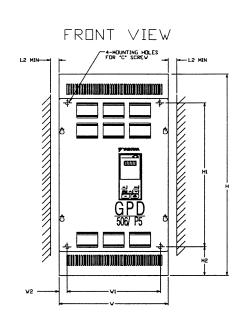
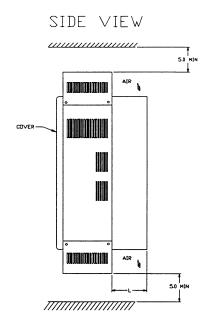
Job Name: Contractor:

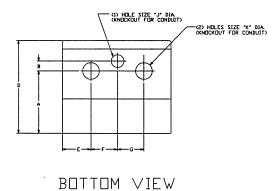
Document: S-5356C

DIMENSIONS: GPD506/P5 BASIC DRIVE NEMA 1

S - 5356C







VOLTAGE	MODEL #	DUTPUT CURRENT RATING (AMPS)	DIMENSIONS IN INCHES															APPRIDE.	
			HOL H1	NTING V1	н	~	H2	V2	A	Э	С	D	£	F	G	J	к	L	(TBZ)
230	A080	80	17.13	10.83	24.02	12.99	3.44	1.08	7.48	1.18	1/4	11.22	3.25	3.15	3.15	1.97	1.97	4.13	71
	A104	104	17.13	10.83	26.57	12.99	6.00	1.08	7.48	1.18	1/4	11.22	3.25	3.15	3.15	1.97	1.97	4.13	71
460	B041	41	17.13	10.83	24.02	12.99	3.44	1.08	7.48	1.19	1/4	11.22	3.25	3.15	3.15	1.97	1.97	4.13	68
	B052	52	17.13	10.83	24.02	12.99	3.44	1.08	7.48	1.18	1/4	11.22	3.25	3.15	3.15	1.97	1.97	4.13	68
	B065	65	24.02	10.83	30.91	12.99	3.44	1.08	7.36	1.18	1/4	11.22	3.35	3.15	3.15	1.97	2.44	4.13	106
	B080	80	24.02	10.83	30.91	12.99	3.44	1.08	7.36	1.18	1/4	11.22	3.35	3.15	3.15	1.97	2.44	4.13	106
	R096	96	24.02	10.83	33.46	12 99	6.00	1.00	742	118	1/4	11.22	3.35	315	315	197	244	413	106

GPD NEMA 1

FOR REFERENCE ONLY UNLESS PROPERLY ENDORSED.



DR BY <u>DK 12,12.95</u> APPVL. <u>SR</u>