

YASKAWA Remote Keypad Mounting Kit UL Type 4X/IP66 Instruction Manual TOEPYAIRKMK02A

Select the Keypad Cable

Select the customer-supplied keypad cable length best suited for the enclosure size. Plug one end of the cable into the female connector on the back side of the keypad. Plug the other end of the cable into the female connector on the front of the drive.

The location of the connector is different for different drive models.



(11)

(9)

Secure and Protect the Cable Inside the Enclosure

Secure the loose cable to the enclosure and make sure that when you open and close the enclosure door, it does not put strain on the cable or the connections.

Protect the cable from sharp edges and make sure that the cable does not pinch in the enclosure door.

Test the Keypad

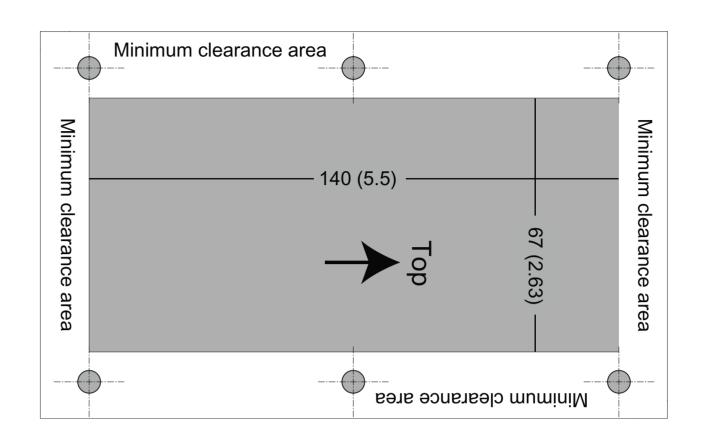
Apply main power to the drive and make sure that the keypad functions correctly. Refer to the keypad installation manual or the drive installation manual for more information.

WARNING Sudden Movement Hazard. Remove all personnel and objects from the area around the drive, motor, and machine and attach covers, couplings, shaft keys, and machine loads before you energize the drive. If personnel are too close or if there are missing parts, it can cause serious injury or death.





00



Measure the printed dimensions before you drill the screw holes Moisture can cause the template scale to change \triangleright

Drilling and Cutting Template (1:1 Scale)

YASKAWA AC Drive Option **Remote Keypad Mounting Kit** For UL Type 1, 3R, 4, 4X, 12, IP55/IP66 Enclosures **Instruction Manual**

DRIVE CENTER (INVERTER PLANT) 2-13-1, Nishimiyaichi, Yukuhashi, Fukuoka, 824-8511, Japan Phone: +81-930-25-2548 Fax: +81-930-25-3431 https://www.yaskawa.co.jp

YASKAWA ELECTRIC CORPORATION New Pier Takeshiba South Tower, 1-16-1, Kaigan, Minatoku, Tokyo, 105-6891, Japan Phone: +81-3-5402-4502 Fax: +81-3-5402-4580 http://www.vaskawa.co.jo

YASKAWA AMERICA, INC. 2121, Norman Drive South, Waukegan, IL 60085, U.S.A. Phone: +1-800-YASKAWA (927-5292) or +1-847-887-7000 Fax: +1-847-887-7310 http://www.yaskawa.com

YASKAWA ELÉTRICO DO BRASIL LTDA. 777, Avenida Piraporinha, Diadema, São Paulo, 09950-000, Brasil Phone: +55-11-3585-1100 Fax: +55-11-3585-1187 http://www.vaskawa.com.br

YASKAWA EUROPE GmbH Hauptstraβe 185, 65760 Eschborn, Germany Phone: +49-6196-569-300 Fax: +49-6196-569-398 E-mail: info@yaskawa.eu.com http://www.yaskawa.eu.com

YASKAWA ELECTRIC KOREA CORPORATION 35F, Three IFC, 10 Gukjegeumyung-ro, Yeongdeungpo-gu, Seoul, 07326, Korea Phone: +82-2784.7844 Fax: +82-2-784-8495 http://www.yaskawa.co.kr YASKAWA ASIA PACIFIC PTE, LTD. 30A, Kallang Place, #06-01, 339213, Singapore Phone: +65-6282-3003 Fax: +65-6289-3003 http://www.yaskawa.com.sg

YASKAWA ELECTRIC (THAILAND) CO., LTD. 59, 1st-5th Floor, Flourish Building, Soi Ratchadapisek 18 Ratchadapisek Road, Huaykwang, Bangkok, 10310, Thailand Phone: +66-2-017-0099 Fax: +66-2-017-0799 http://www.yaskawa.co.th

YASKAWA ELECTRIC (CHINA) CO., LTD. 22F, Link Square 1, No.222, Hubin Road, Shanghai 200021, China Phone: +86-21-5385-2200 Fax: +86-21-5385-3299

http://www.yaskawa.com.cn YASKAWA ELECTRIC (CHINA) CO., LTD. BELJING OFFICE Room 1011, Tower W3 Oriental Plaza, No. 1, East Chang An Ave., Dong Cheng District, Beijing, 100738, China Phone: +86-10-8518-4086 Fax: +86-10-8518-4082

Dong Cheng District, Beijing, 100738, China Phone: +86-10-8518-4086 Fax: +86-10-8518-4082 **YASKAWA ELECTRIC TAIWAN CORPORATION** 12F, No, 207, Sec. 3, Beishin Rd., Shindian Dist., New Taipei City 23143, Taiwan

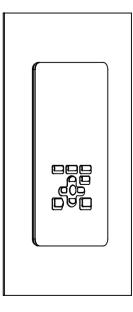
Phone: +886-2-8913-1513 or +886-2-8913-1519 http://www.yaskawa.com.tw YASKAWA INDIA PRIVATE LIMITED

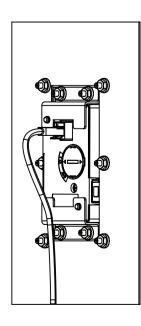
#17/A, Electronics City, Hosur Road, Bengaluru, 560 100 (Karnataka), India Phone: +91-80-4244-1900 Fax: +91-80-4244-1901 http://www.yaskawaindia.in

YASKAWA

YASKAWA AC Drive Option Remote Keypad Mounting Kit For UL Type 1, 3R, 4, 4X, 12, IP55/IP66 Enclosures Instruction Manual Model: UUX001955

To properly use the product, read this manual thoroughly and retain for easy reference. inspection, and maintenance. Ensure the end user receives this manual.





YASKAWA



employed in any weapons systems or the manufacture thereof, the export will fail under the relevant regulations as stipulated in the Foreign Exchange and Foreign Trade Regulations. Therefore, be sure to follow all procedures and submit all relevant documentation according to any and all rules, regulations and laws that may apply. Specifications are subject to change without notice for ongoing product modifications and improvements.

© 2020 YASKAWA ELECTRIC CORPORATION

MANUAL NO. TOEPYAIRKMK02 Published in USA February 2020